

Created by Teachers for Teachers and Students

Thanks for checking us out. Please call us at **800-858-7339** with questions or feedback or to order this product. You can also order this product online at **www.tcmpub.com**.

For correlations to state standards, please visit www.tcmpub.com/administrators/correlations

Early Childhood Themes —Weather Kit

This sample includes the following:

Teachers Guide Cover (1 page) Table of Contents (1 page)

Introduction (2 pages)

Lesson Plan (1 page)

Vocabulary Concept Card (2 pages)

Song page from Unit Resources (1 page)

Reader (9 pages)



Literacy, Language, & Learning

Early Childhood Themes

Weather

Teacher's Guide

Teacher Created Materials

Table of Contents

Introduction4	Snowman Button Count 55
Introduction	Social Studies Lessons56
Research and Rationale6	Community Helper—Meteorologist . 56
Best Practices: Learning to Read8	Protect Yourself 57
Best Practices: The Five	Dress for the Weather 58
Components of Reading 10	Shelter Around the World 59
Best Practices: Differentiation 13	Weather Mural 60
Best Practices: English Language	Science Lessons61
Support15	Hot or Cold? 61
Best Practices: Assessment 16	The Sun Provides Heat
Emergent and Early Writers 21	Discover the Wind
Parent Support 24	
Correlation to Standards 29	It's Raining
Standards/Objectives Chart 30	
How to Use This Product 32	Music and Movement Lessons66
Overview 36	Weather Charades 66
Menu of Lesson Choices 36	Snow Guys and Gals67
Vocabulary: Academic Language 38	Thunder Dance 68
Introducing the Unit 40	I Love the Sunshine 69
Literacy Lessons41	Be the Weather 70
Different Types of Weather 41	Art Lessons 71
Weather Clothing and Activities 42	Wind Masterpiece71
The Itsy Bitsy Spider43	A Day at the Beach 72
Weather and After 44	Rainbow Creations
Make a Weather Big Book 45	Spider Kite74
Phonemic Awareness and	Snowflake Prints
Phonics Lessons46	Unit Resources76
Letter Evaporation 46	Weather Songs
Initial Sounds in Words 47	Patterns 82
Begins the Same 48	Vocabulary Flash Cards105
Quick as Lightning 49	Recommended Children's
Sand Name	Literature107
Math Lessons51	Using the CDs109
Weather Graph51	Appendices 123
Sunshine Grid	References Cited 123
Weather Roundup53	Contents of Teacher Resource CD 124
Rainy Day Math	Contents of Audio CD 126
maning Day Machines JT	

Introduction

Welcome to the world of early childhood education. Young children love to play, get dirty, and discover. As a teacher, you have the task of introducing them to the world of school. You will need to plan meaningful activities for the children in your classroom. These experiences allow them to discover new things in a safe, nonjudgmental environment and feel successful. The lessons and materials in this kit support the importance of play and meaningful experiences.

The components of this kit can create a captivating unit around the theme of weather. The main resource for the teacher is the *Weather Teacher's Guide*.

In it, teachers can find quick and easy lessons in the following areas: literacy, phonemic awareness and



phonics, math, social studies, science, music and movement, and art. Within each section are five lesson plans. The Menu of Lesson Choices on pages 36–37 provides a quick overview of the contents of the lessons. Each lesson provides details on the materials needed and procedures of the lesson.

The eight vocabulary concept cards are core to many of the lessons. These cards provide clear and detailed photographs depicting various types of weather. They are bright and colorful and give the children images to which they can relate the different types of weather as they are being discussed throughout the unit. The backs of the cards include activities that teachers can use for activating prior knowledge, developing phonemic awareness, and building knowledge and comprehension.



Introduction (cont.)

The three books included in this kit provide the literature foundation for the theme. The concept book, What Kind of Weather?, is used to introduce the unit and provide pictorial support for the children's understanding of different types of weather. A wordless photo book, Weather, helps develop the children's oral language as they discuss and create a story for what happens during and after a weather event. A book created around the traditional nursery rhyme "The Itsy Bitsy Spider" provides a beautifully illustrated way for the children to access and read print.

Each of these books is also provided as an enlarged "lap size" book for teacher read-aloud as children gather around for storytime and other learning activities.

Traditions and Marrared by Chall Transpon

The Audio CD included in the kit provides audio of the theme-related songs (pages 76–81), both as instrumentals and with vocals, and audio of the concept book *What Kind of Weather?* and the traditional rhyme book *The Itsy Bitsy Spider*.

The Teacher Resource CD included in the back of this Teacher's Guide provides a variety of features to supplement the lessons: all patterns from this Teacher's Guide (pages 82–104) in both color and black-and-white; the vocabulary flash cards from this Teacher's Guide (pages 105-106) in both color and black-andwhite; each of the books in this kit in interactive page-turning format; each of the books in this kit in pdf format; additional resources from this Teacher's Guide; video clips to support the kit content and vocabulary; and interactive whiteboard activities to support the lessons. Complete descriptions of the contents of the CDs, as well as instructions for their use, can be found on pages 109-122.





© Teacher Created Materials #11986 (i3617)—Weather

It's Raining



- rain and cloud vocabulary concept cards
- "Growing Puddles" song (p. 81)
- · coffee filter

- clear jar or glass with a narrow neck
- tape
- water
- · medicine dropper

Procedure:

- Gather children together on the rug or in their chairs.
- 2 Display the *rain* vocabulary concept card.
 - Have children describe what they see in the picture.
 - Tell children that when it rains puddles can form on the ground.
- **3** Teach children the song "Growing Puddles."
 - Sing the song and do the actions for children so they become familiar with the words.
 - Encourage children to repeat after you as you sing the song again, one line at a time.
 - Ask children to join you and sing the song while doing the motions.
- Ask children if they know where the rain comes from.
 - Allow children to share their prior knowledge about the rain. Accept all their responses.
 - Tell children they are going to do an experiment to learn how clouds release rain.
 - Show children the cloud vocabulary concept card.

- Tell children that you will use a coffee filter to show what a cloud does.
 - Display the coffee filter and discuss what it is used for. Allow the children to touch it.
 - Push the center of a coffee filter into the neck of a jar to form a white "cloud" inside the jar.
 - Tape the edge of the coffee filter to the lip of the jar. Tell children the jar will help collect the water.
- Have children count as you add drops of water into the coffee filter.

 Add water until it "rains" inside the jar.
- Help children conclude that it started to "rain" when the water became too heavy for the coffee filter to hold.

 Discuss how it rains when water becomes too heavy for clouds to hold.

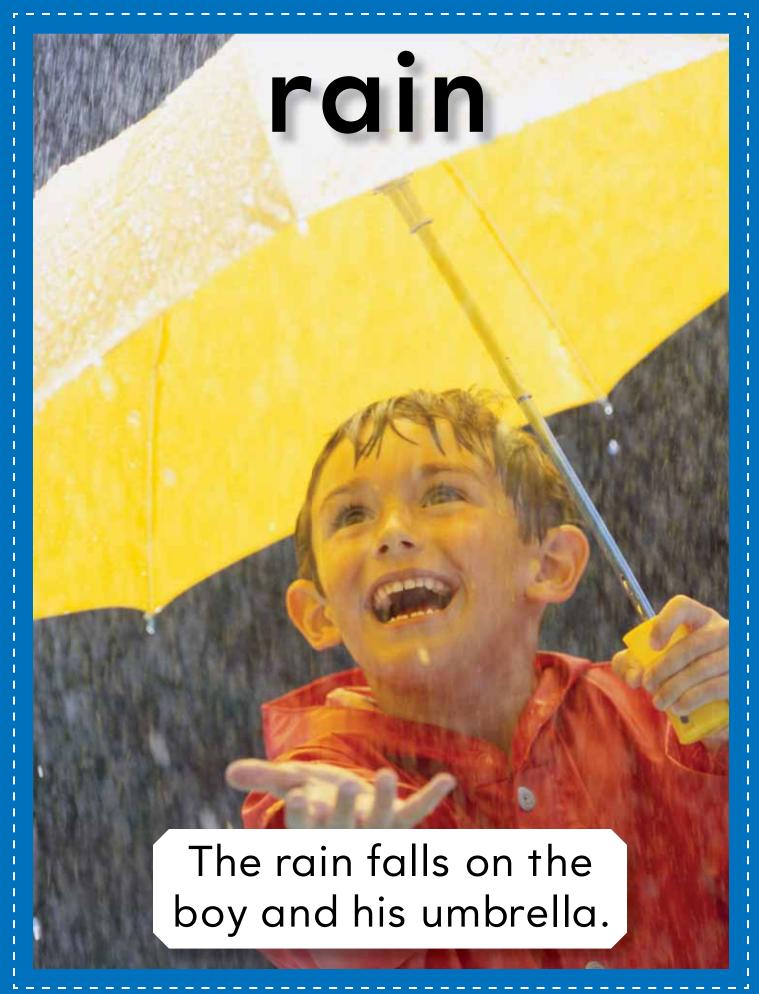


Refer to the Audio CD track #6.



Extension

Have children estimate how many drops of water it will take before the coffee filter starts to allow water through it. Repeat the experiment several times. Is the number of drops always the same?



rain



Connecting Pieces:
Activating Prior Knowledge

Ask children to look at the picture on this card and tell you what is happening. Does the boy look like he is having a good time? What is he holding and why does he need it? What would happen if he weren't holding an umbrella? Ask children to share any experiences they have had in the rain. Maybe they were caught in a big rainstorm or they played outside in the puddles while it rained lightly. Ask children to think about activities they can do in the rain and activities they can't do when it's raining. Discuss any special clothing that people wear when it rains or equipment that is needed, like an umbrella, rain boots, and a raincoat. Also discuss why it rains, why rain is needed, and why plants can't survive without it. Ask children to describe what it feels like when they get wet. Ask them questions like the following: "Does it feel slippery?" "Does it feel cold?"



Building Blocks: Phonemic Awareness

Ask children to look again at the picture on this card. Review your previous discussion about rain. Ask them to look at the "r" word at the top of the card. Encourage them to look at the picture while they are thinking about what that word might be. Point out that the word begins with the letter r and ask if they know any *r* words that would describe the picture. Eventually tell them that the word is rain and read it together. Next, direct children's attention to the sentence at the bottom of the card. Point to the words while you read them aloud. Encourage children to read the words while you are pointing to them. Read the sentence again, asking children to clap their hands when you get to the word rain. Take turns having small groups of children read the sentence. First, have the boys read it while the girls listen. Next, have the girls read it while the boys listen. Have children make up sentences using rain. Classmates should clap when they hear the word rain.



New Ideas: Building Knowledge and Comprehension

Gather children and have them sit in a circle on the floor. Have children look at the card again. Ask them to close their eyes and think about what it sounds like when it is raining. Ask them to describe it while you record the words on the board. Ask children to take a tour of the classroom to see if they can find an object that can help them make a rain sound. Bring the class together again on the floor. Ask all children to play their rain-making objects at the same time and have a rain concert. You may want to gather some instruments ahead of time that would work well for this activity. Cardboard tubes filled with beans and taped at the ends are great for this.

Weather Songs (cont.)

Growing Puddles

(sung to the tune of "Mary Had a Little Lamb")

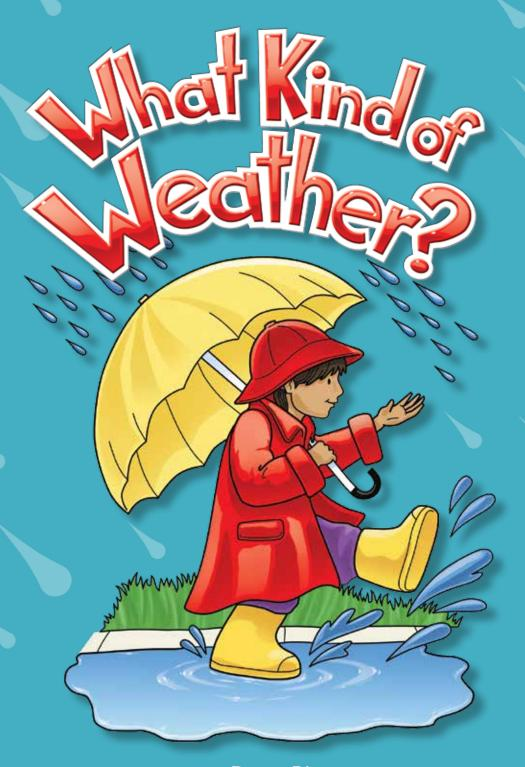
Raindrops falling to the ground, To the ground, to the ground, (Flutter fingers to ground.)

Raindrops falling to the ground, Making puddles grow.

(Circle arms in front of body.)



© Teacher Created Materials #11986 (i3617)—Weather **8**1




Dona Rice
















What kind of clothes did you wear today?

