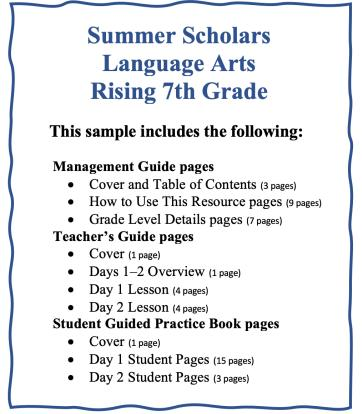
Sample Pages from



Created by Teachers for Teachers and Students

Thanks for checking us out. Please call us at **800-858-7339** with questions or feedback or to order this product. You can also order this product online at **www.tcmpub.com**.

For correlations to state standards, please visit **www.tcmpub.com/administrators/correlations** 



To Create a World in which Children Love to Learn!

800-858-7339 • www.tcmpub.com



## Management Guide Rising 7th and Rising 8th Grades





## **Table of Contents**

Welcome Letter    5
Overview
Components of Reading Intervention
The Importance of Reading Informational Text    6      The Importance of Reading Literature    7
Shared Reading of Complex Text
Comprehension Strategies for Complex Text
Word Study Using Word Roots.13What Is a Root?13Why Teach with a Roots Approach?13What Does Research Say about Using a Roots Approach?14
Word Root Activities in Summer Scholars14Word Root Study Activities15
Fluency and Reader's Theater.16The Significance of Reading Fluency16The Connection Between Fluency and Reader's Theater17Tips on Reader's Theater19
Language Learner Support
Multilingual Learning       21         The Importance of Oral Language and Discussion       21         Differentiating for All Learners       22         Accessing Complex Text       22         Creating a Language-Rich Environment       22
Using Summer Scholars
How to Use This Resource23What's Included?23Reading Comprehension24Word Root Study26Reader's Theater28Classroom Library30Assessment31Digital Assessment in Summer Scholars31
Technology
Digital Literacy Games32Using Technology for Accessibility33Navigating Digital Texts33Interactive Ebooks34Interactive Text Cards35Audio Recordings35Additional Digital Resources35

## Table of Contents (cont.)

Planning Your Summer School Program
Pacing Plan Overview
Grade Level Details Overview
Grade Level Details
Rising 7th Grade
Scope and Sequence
Text Cards
Reader's Theater Scripts
Classroom Library
Rising 8th Grade
Scope and Sequence
Text Cards
Reader's Theater Scripts
Classroom Library
References Cited
Accessing Digital Assessments
Accessing Writing Rubrics
Digital Resources
Contents of the Digital Resources


#### **Using Summer Scholars**

## **How to Use This Resource**

The *Summer Scholars: Language Arts* curriculum has been designed to meet the needs of summer learning programs. Reading comprehension lessons, word root study activities, and fluency practice are presented in a flexible format to make learning (and teaching) fun for everyone.


#### What's Included?

#### Teacher's Guide




The daily lessons grounded in the Science of Reading enhance instruction with research-based instructional practices.

#### **Student Guided Practice Book**



This book encourages growth in students' reading, writing, speaking, listening, and word study skills.

#### **Management Guide**



This guide helps teachers plan effectively with flexible lesson pacing and a scope and sequence designed specifically for varied summer settings.

#### 12 Reading Comprehension Text Cards



These cards increase student interest and textanalysis skills through thought-provoking topics and meaningful images. The cards are provided in both print and digital formats.

#### **Reader's Theater Scripts**



Excite students about reading and performing with fun reader's theater stories. The scripts are provided in the student books for their easy reference, as well as in the digital resources.

#### **Digital Resources**



These resources increase student engagement and enhance instruction. Family Engagement Letters are provided for a strong school-to-home connection.

#### **Classroom Library with 10 Books**



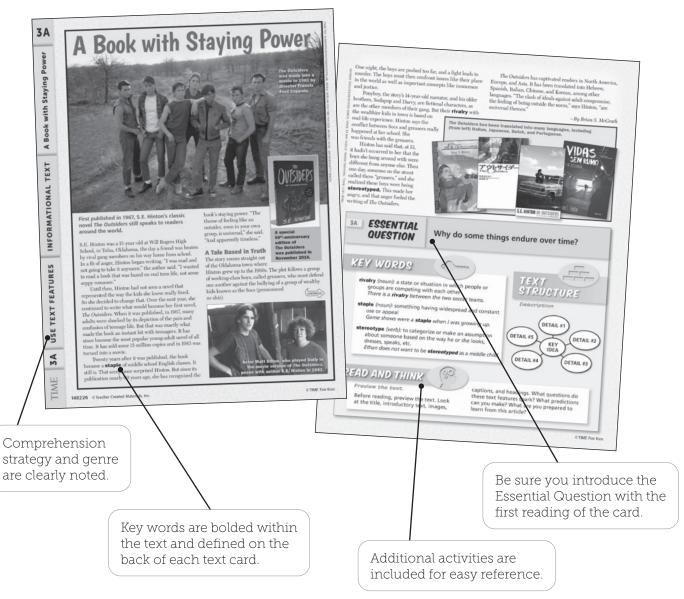
Inspire curiosity and a love of reading with a variety of fiction and nonfiction books for independent reading.

#### **Reading Comprehension**

The Gradual Release of Responsibility model is embedded into each of the 12 text card lessons. As you progress through every two-day lesson, there is less emphasis on the teacher (I Do) and more ownership given to the student (You Do).

- On the first day, students preview the text, are introduced to new words, and engage with the text as the teacher models the reading strategy. Students practice reading the text together and are given prompts to write about their learning. Rubrics to assess student writing are available in the digital resources. See page 59 for details.
- On the second day, students use the reading strategy they are learning as they reread the text and discuss the text structure and big idea. Helpful strategies enable teachers to support language learners as they listen, speak, read, and write.

#### TIME FOR KIDS<sup>™</sup> Text Cards




#### Reading Comprehension (cont.)

#### **Lesson Plans**

s A Book with Staying P Look Before You Leap (20) b. Subsetioner you with the Manag	Surgeout for Language Learners: Write	Read an	nd them in the text	
quarticina where student can sets revenue that guardina with halding table down and the student sets with halding table expension. Straying power means Provident de plantigeat on the tes of the fee page that downstrates they are tablementally plantid table table to planting the straying out and the straying table the straying that downstrates they are tablementally at an about the straying the straying the downstrawer that the surverting the downstrawer that the time of the plantid and the straying the time of the straying the straying the straying the straying the time of the straying the straying the straying the straying the time of the straying the straying the straying the straying the straying the straying the strayin	Support to Language and the section new and the final section of the section of	preview aloud t	n to students that they wi wing the text. Use the foll to model the strategy be t two paragraphe	Stopwatch icons indicate suggested durations.
<ul> <li>ner-ober ricks auf bane skalarte kole an angeben. Exist ober error cricks auf bane discussion speaktor. Here mularitet in her alter richten foktowen fregenaam discussion speaktor. Here mularitet in her alter richten foktowen fregenaam discussion. Then speak the process by having the lower and outer crick studients with the studies.</li> <li>Nerver her law words list fram page 28 in the studies of cubic studies are studied to words in control.</li> <li>Speaker her de version by having and at the the speak of the studies are all and the the speak of the studies are and the studies of the studies of the speaker and the speaker of the state of models theraphone the specific speaker and and theraphone the studies speaker and and the studies studies and the studies are speaker studies and the studies are and the base studies and the studies and the studies and the base studies and the studies and the studies and the base studies are studies and the studies and the base studies and the studies and the studies and the base studies and the studies and the studies and the base studies and the studies and the studies and the base studies and the studies and the studies and the base studies and the studies and the studies and the base studies and the studies and the studies and the base studies and the studies and the studies and the base studies and the studies and the studies and the studies and the base studies and the studies and the studies and the base studies and the studies and the studies and the base studies and the studies and the studies and the studies and the studies and the studies and the studies and the studies and the studies and the studies and the studies and the studies and the studies and the studies and the s</li></ul>	<ul> <li>Sign any photomyce makema ensume carbon pro become understand the information in the tot. Below madity i prover 500 (1992) and 2005. Lists are a photomyce of the Carbon load, card ensumed properties to load, part that is in over a long any minimum of the manue of properties to load any strategies to the strategies of the carbon load, and the strategies and strategies and the manue of properties to load any strategies and the strategies and the strategies and the strategies and the strategies and photomyce and the strategies and strategies and photomyce and the strategies and strategies and any strategies and the strategies and any strategies and the strategies and any strategies and the strategies and the load and strategies and any strategies and any strategies and the strategies and the load and strategies and any strategies and any strategies and any strategies any strategies any any strategies any strategies any strategies any strategies any any strategies any strategies any strategies any any strategies any strategies any strategies any strategies any any str</li></ul>	Be a there arough a conception is Much with a long the standard line of the standard line	xip on the Talk about It activity and the Quick Check while Rate after 15 minutes. Potate after 15 minutes.	Each lesson page and student page clearly indicates the instructional day for easy implementation.
Doos, or films were-downer binner, (program, nr.	4 Definition from the	sticky notes provided anked another studyers, weighted to automotive imposition. Repair unit each studyer note has been med and discussed. 9. Bring the discussion back to the whole groups and is students share, discuss how there questions help to answer the Essensal Question.	alarmert. 8. Inverse dates manyones as a grade and a second carbon and a second to cover a carbon exercise a carbon exerci	Assessment opportunities are provided in every lesson.

#### **Student Guided Practice Book**

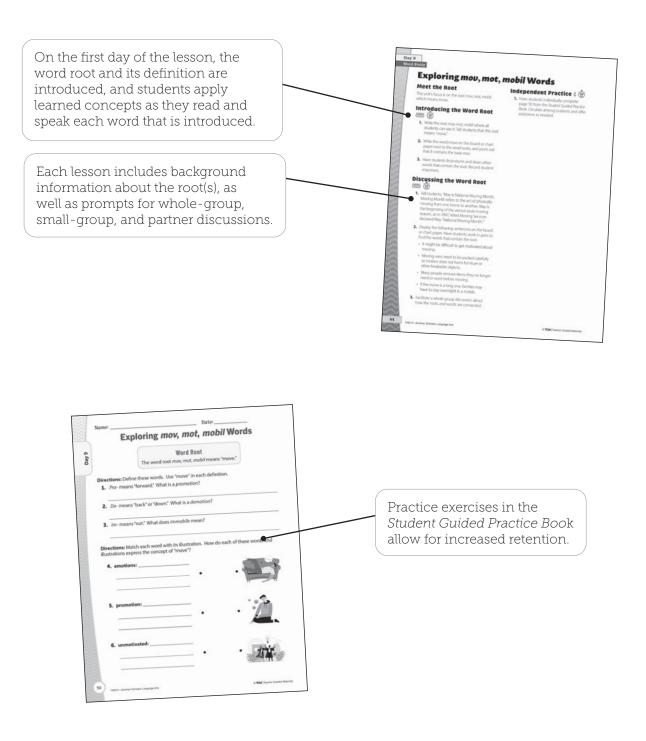


There are many ways for students to access the activities in the *Student Guided Practice Book*:

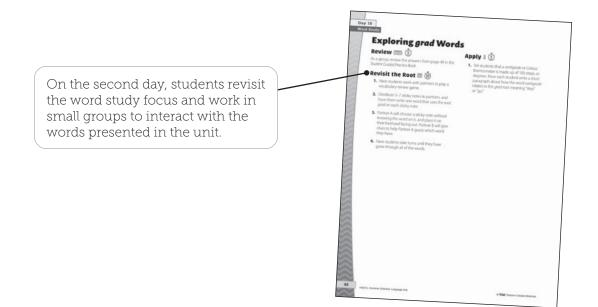
- use individual books (purchased separately)
- make copies from provided book
- project pages on whiteboard
- print pages from digital resources
- share on digital devices

#### Word Root Study

Each of the twelve word root study units is organized over two days. These lessons offer a variety of activities to enhance student learning while providing numerous opportunities for both guided and independent practice.



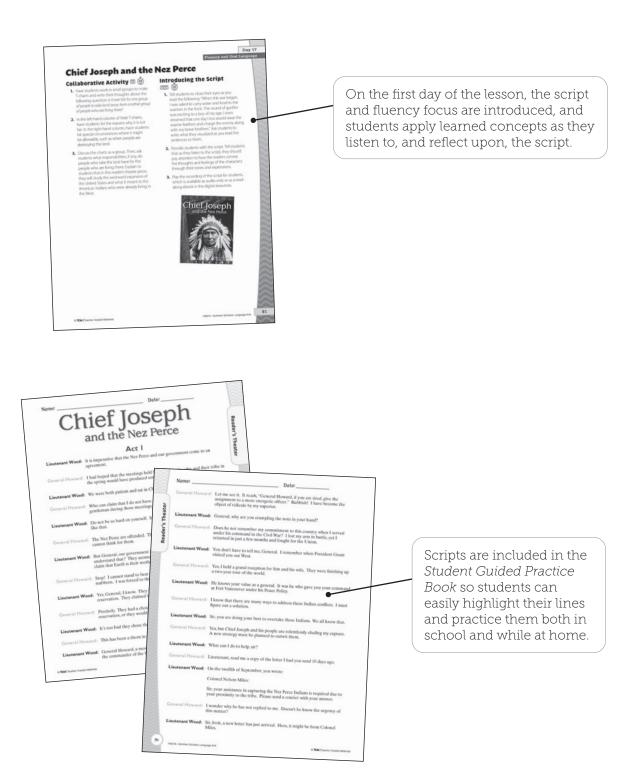
#### Word Root Study (cont.)





#### **Reader's Theater**

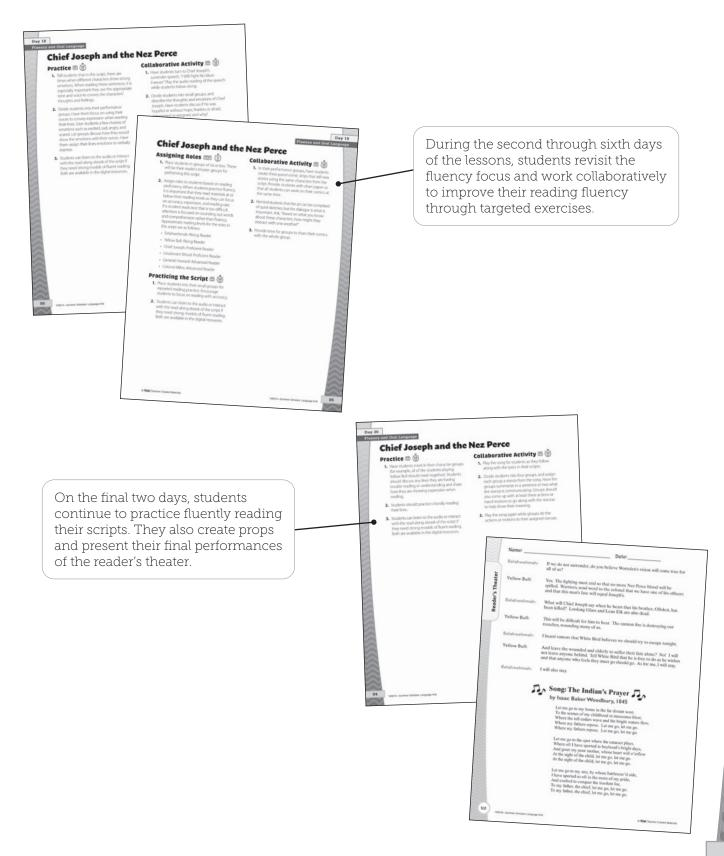
Each of the three fluency units is organized over eight days. These lessons offer a variety of activities to increase reading fluency while providing numerous opportunities for collaborative practice.



#### **Using Summer Scholars**

## How to Use This Resource (cont.)

#### Reader's Theater (cont.)



#### **Classroom Library**

There are many benefits to wide reading, including an increase in vocabulary development. Reading widely increases listening comprehension and contributes to increased reading comprehension. It can be done through independent reading or through teacher read-alouds. Richard Anderson, Paul Wilson, and Linda Fielding's (1988) research shows that the amount of words read per year greatly increased based on the minutes of independent reading completed per day.

Anderson, Wilson, and Fielding ranked students by the number of minutes they read per day. For example, a student in the 70th percentile read almost 10 minutes per day. These students encountered a little more than 600,000 words per year, while a student in the 90th percentile, who read approximately 21 minutes per day, encountered over 1.8 million words each year. Students who encounter more new words apply the strategies they have been taught, and they start to learn the meanings of new words. All these factors associated with reading widely lead to increased comprehension.

*Summer Scholars* includes a classroom library of 10 books in each kit. While these books can help students read widely, they also include a variety of fiction and nonfiction texts. This can spark student interest and lead to additional connections in grade-level concepts.

These books are a flexible tool that can help teachers tailor *Summer Scholars* to meet their unique needs. The books are provided in print and digital formats. They are as shareable PDFs within the digital resources.



30


**Using Summer Scholars** 

## How to Use This Resource (cont.)

#### Assessment

Assessment is a critical piece of any intervention or summer school program. *Summer Scholars* includes several opportunities for assessment.

- Each kit includes a preassessment and a postassessment to measure student growth. These assessments are provided in the *Student Guided Practice Book*. They can also be accessed as both Google Forms<sup>™</sup> and Microsoft Forms<sup>®</sup> documents. See below for more information. The pages can be ripped out of the student books to make implementation easier.
- Alignments of the preassessments and postassessments are provided digitally. They show the lesson and standard that each question assesses. This can be used to guide further instruction.



- The activity pages from the *Student Guided Practice Book* can be used as formative assessments.
- Quick Check activities provide the teacher with valuable insight which enables them to guide students toward text evidence that supports correct answers and reinforces the reading comprehension strategy focus of the lesson.
- The digital games can be used for additional practice and to monitor student progress.

#### **Digital Assessment in Summer Scholars**

Digital versions of the preassessments and postassessments are provided digitally as fillable PDFs. They can also be accessed as Google Forms<sup>™</sup> documents, and Microsoft Forms<sup>®</sup> documents. Please see page 58 for links to these resources.

#### Using Google Forms™

The Google Forms<sup>™</sup> version of each assessment is best for use with Google Classroom. The links on page 58 prompt a copy of the assessment to be saved to your Google Drive<sup>™</sup>. From there, a share link can be copied and shared with students to take the assessment from any device that has a web browser and internet connection. Having the assessment in Google Drive<sup>™</sup> allows you to easily collect and analyze student data and results. These results can then be shared with administrators as needed.

#### Using Microsoft Forms®

The Microsoft Forms<sup>®</sup> version of the assessment is best for use with Office 365 Education. The links on page 58 prompt a copy of the assessment to be saved to your OneDrive account. From there, a share link can be copied and shared with students to take the assessment from any device that has a web browser and internet connection. Having the assessment in OneDrive allows you to collect and analyze student data and results. These results can then be shared with administrators as needed.

# GUMMER Scholars Language Arts **Rising 7th Grade Grade Level Details**

#### Grade Level Details

## **Rising 7th Grade Scope and Sequence**

	Reading 60 min	Reading and Writing 60 minutes per day	<b>Word</b> 30 mi	Word Root Study 30 minutes per day	Fluency Speaking and Listening 30 minutes per day	<b>J and Listening</b> per day
	Reading Focus on Text Card	Standards	Word Root Focus	Standard	Reader's Theater Title and Activity	Standards
Day 1	Summarize "Thinking of Buying a	Summarize a text to increase comprehension	Explore nomin	Apply knowledge of morphology to decode	The Prince and the Sphinx	Recount or describe key ideas or details from information
Day 2	Bronco Bracelet?" (fiction)	Write a script.	Words	and apply grade-level vocabulary.	Introduction, vocabulary study, assign parts	presented orally or through other media.
Day 3	Summarize	Determine the central idea of a text using relevant	Explore <i>bell</i> ,	Apply knowledge of morphology to decode	The Prince and the Sphinx	Read grade-level prose and poetry
Day 4	informational)	supporting details. Write explanatory texts.	bellum Words	and apply grade-level vocabulary.	Practice performance, analyze poem	orally with accuracy, appropriate rate, and expression.
Day 5	Use Text Features	Examine author's use of text features to determine the structure of the text	Explore <i>hydr</i>	Apply knowledge of morphology to decode	The Prince and the Sphinx	Read grade-level prose and poetry
Day 6	(informational)	Write explanatory marratives.	ana <i>aqua</i> Words	and apply grade-level vocabulary.	Practice performance, sing song	orally with accuracy, appropriate rate, and expression.
Day 7	Use Text Features	Analyze textual cues to	Explore <i>terr</i> ,	Apply knowledge of morphology to decode	The Prince and the Sobiny	Tell a story with relevant descriptive
Day 8	ugging up the Past (science fiction)	Write personal narratives.	<i>ter</i> words and <i>ge(o)</i> Words	and apply grade-level vocabulary.	Create props, perform	details, speaking audibly in coherent sentences.
Day 9	Determine Meaning	Identify and interpret	Explore <i>mov</i> ,	Apply knowledge of morphology to decode	Lillian's Family Tree	Recount or describe key ideas or details from information
Day 10	firtion)	Ingulative language. Write harratives.	mot, mobil Words	and apply grade-level vocabulary.	Introduction, character analysis, assign parts	presented orally or through other media.

	Reading 60 min	<b>Reading and Writing</b> 60 minutes per day	<b>Word</b> 30 mi	Word Root Study 30 minutes per day	Fluency Speaking and Listening 30 minutes per day	<b>4 and Listening</b> per day
	Reading Focus on Text Card	Standards	Word Root Focus	Standard	Reader's Theater Title and Activity	Standards
Day 11	Determine Meaning "History Told Through	Determine the meaning of words and phrases in a	Explore <i>bi</i>	Apply knowledge of morphology to decode	Lillian's Family Tree Practice performance,	Read grade-level prose and poetry
Day 12	Emoji" (informational)	text. Write personal narratives.	Words	and apply grade-level vocabulary.	analyze poem, sing song	orarry wrut accuracy, appropriate rate, and expression.
Day 13	Make Inferences	Identify different characters' perspectives and make	Explore <i>auadr.</i>	Apply knowledge of morpholoav to decode	Lillian's Family Tree	Read grade-level text orally with accuracy.
Day 14	"My Big-City Friend" (realistic fiction)	connections to the text. Write explanatory texts.	quart Words	and apply grade-level vocabulary.	Research the setting, practice performance	automaticity, and expression.
Day 15	Make Inferences	Make inferences about the text and support them	Explore <i>pend</i> ,	Apply knowledge of morphology to decode	Lillian's Family Tree	Tell a story with relevant descriptive
Day 16	biography)	using evidence. Write explanatory texts.	pens Words	and apply grade-level vocabulary.	Create props, perform	details, speaking audibly in coherent sentences.
Day 17	Use Evidence	Identify the author's		Apply knowledge of	Chief Joseph and the	Recount or describe key ideas or details
Day 18	<ul> <li>"A Winning Tradition"</li> <li>(informational)</li> </ul>	evidence from the text. Write explanatory texts.	explore <i>pea</i> and <i>pod</i> Words	morphology to decode and apply grade-level vocabulary.	Introduction, assign parts	prominiormation presented orally or through other
						media.
Day 19	Use Evidence	Evaluate evidence used to	Evolora struct	Apply knowledge of	Chief Joseph and the Nez Perce	Read grade-level prose and poetry
Day 20	"The Audition" (realistic fiction)	support claims. Write personal narratives.	Words	and apply grade-level vocabulary.	Analyze poem, act out song, practice performance	orally with accuracy, appropriate rate, and expression.
Day 21	Synthesize Elements	ldentify evidence and evaluate its strength in	Explore <i>dic</i> ,	Apply knowledge of morphology to decode	Chief Joseph and the Nez Perce	Read grade-level text orally with accuracy,
Day 22	(realistic fiction)	supporting a claim. Write personal narratives.	<i>dict</i> Words	and apply grade-level vocabulary.	Character analysis, practice performance	automaticity, and expression.

## Rising 7th Grade Scope and Sequence (cont.)

#### Grade Level Details

#### Grade Level Details

## Rising 7th Grade Scope and Sequence (cont.)

	Reading 60 mir	Reading and Writing 60 minutes per day	<b>Word</b> 30 mi	<b>Word Root Study</b> 30 minutes per day	Fluency Speaking and Listening 30 minutes per day	<b>g and Listening</b> s per day
	Reading Focus on Text Card	Standards	Word Root Focus	Standard	Reader's Theater Title and Activity	Standards
Day 23	Day 23 Synthesize Elements	Synthesize corroborating evidence to create new	Explore <i>scrib</i> ,	Apply knowledge of morphology to decode	Chief Joseph and the	Tell a story with relevant descriptive
Day 24	Day 24 (informational)	understanding. Write explanatory texts.	script Words	and apply grade-level vocabulary.	Create props, perform	details, speaking audibly in coherent sentences.
	Culminating Activity	Engage in multiple readings of a text to increase comprehension		Apply knowledge of morphology to decode	~~~~~~~~~~~~~~~~~~~~~~~~~~~~~~~~~~~~~~~	Tell a story with relevant descriptive details.
CZ YBU	"Award Dinner Party"	Write explanatory narratives.	a 1	and apply grade-level vocabulary.	p/ii	Recount or describe key ideas or details from text.

## **Rising 7th Grade Text Cards**

This chart includes important information about the TIME For Kids™ Text Cards

Title	Genre	Lexile <sup>°</sup> Measure	Description
"Thinking of Buying a Bronco Bracelet?"	Fiction	730L	A boy hopes to fit in with kids at his new school by buying a bracelet that is the new craze. But the unusual bracelet causes unexpected problems.
"You Can Sit with Us!"	Informational Text	920L	A young girl who is bullied creates an app so that others do not have the same experience.
"Dirty Diamonds"	Informational Text	950L	In the Republic of Congo, diamonds are often mined in war zones. The mining process puts people in danger.
"Digging up the Past"	Science Fiction	810L	A pet robot dog digs up a cell phone from the past. The kids in the story learn the phone belongs to a neighbor, and they see the emotional response to the photos he has stored on it.
"Trapped"	Fiction	770L	A boy trapped in the basement of an opera house and a girl who is nervous for her first performance work together. They use creativity to figure out how to escape and how to beat the girl's fear.
"History Told through Emoji"	Informational Text	560L	The author uses text and emojis to provide a chronological walk through history.
"My Big-City Friend"	Realistic Fiction	880L	A girl befriends a new girl at school. The two girls may be different in some ways, but they both have positive influences on each other.
"Under the Sea"	Biography	940L	This article features oceanographer Sylvia Earle, whose goal is to save the ocean.
"A Winning Tradition"	Informational Text	970L	On the Hopi Reservation, cross-country running is not only a sport, but a form of prayer as well. The tradition of running has taken Hopi runners to victories in the Olympics.
"The Audition"	Realistic Fiction	820L	Two boys are auditioning for the same part in the school musical. The boys work together to help each other have successful auditions.
"The Invitation"	Realistic Fiction	870L	A girl is accepted to an honors camp. She is afraid and almost turns down the invitation, but she decides to work hard and prepare herself for success.
"All in Your Mind"	Informational Text	920L	There are ways to boost the work of the human brain. Students learn that they can increase their own intelligence using a "growth mindset."

## **Rising 7th Grade Reader's Theater Scripts**

This chart includes important information about the Reader's Theater Scripts.

Title	Characters	Setting	Description
The Prince and the	Narrator Menes Ako	This reader's theater takes place in the hot, dry deserts	Thutmose and Menes are princes and sons of the pharaoh Amenhotep. Menes and his wife Neferu
Sphinx	Neferu Thutmose Amenhotep	of ancient Egypt.	scheme to bring down Thutmose so that he cannot become pharaoh.
Lillian's Family Tree	Lillian Mom Jesse Dad Grandma Grandpa	This reader's theater takes place in New York City and Oklahoma during the Great Depression Era.	Lillian and her family are struggling to make ends meet during the Great Depression. Lillian learns about her family's history, and they band together to work hard and survive.
Chief Joseph and the Nez Perce	Lieutenant Wood General Howard Yellow Bull Chief Joseph Eelahwehmah Colonel Miles	The reader's theater begins in General Howard's tent, as he and his troops are pursuing Nez Perce Indians. Then, the setting changes during the Battle at Bear Paw Mountain.	The U.S. cavalry pursues the Nez Perce Indians who are refusing to move to a reservation.

## **Rising 7th Grade Classroom Library**

This chart includes important information about the books included in the Classroom Library.

Book Title	Lexile® Measure	*Guided Reading Level	Summary
Bullying Is a Pain in the Brain	780L	Т	With practical suggestions and humor, kids will learn to stop bullying in its tracks.
Cliques, Phonies, and Other Baloney	720L	Т	Using humor, fun cartoons, and kid-friendly language, this book explains what cliques are, why being phony is baloney, and why true friends don't exclude others.
How to Do Homework Without Throwing Up	780L	S	This book provides tips for starting, doing, and finishing homework—and maybe even a few laughs while they learn.
You Got a Phone (Now Read This!)		Т	This award-winning book offers fun and straight-to-the-point advice for kids who have phones and their parents who want to keep trouble at bay.
Amusement Parks Around America	750L	S	From Dollywood to Disneyland, this book gives students the chance to study the history, economics, and culture of American amusement parks.
Codes and Zones	770L	S	With rich grade-level text and fascinating text features, this book offers students the chance to learn all about time zones, area codes, and zip codes in the U.S. and around the globe.
Driving Along Route 66	770L	S	This book shows students the important role that Route 66 played in United States industries and culture, including its connection to American Indian tribal lands.
Rain Forests Around the World	790L	U	This book describes the geography, history, and resources of the world's rain forests. Students will learn how rain forests have changed through time and learn how to protect and preserve these lands.
The American Revolution: Fighting for Freedom	650L	Т	This primary source reader examines the American Revolution, the readiness of the minutemen, and the battles of Lexington, Concord, and Bunker Hill.
We the People: Founding Documents	680L	U	This book helps students explore the significant documents that helped shape America, including the Declaration of Independence, the Articles of Confederation, the Bill of Rights, and the Constitution.

\*These titles have been officially leveled using the F&P Text Level Gradient™ Leveling System



# **Teacher's Guide**

# **Rising 7th Grade**



## Days 1–2 Overview

#### **Thinking of Buying a Bronco Bracelet?**

#### **Learning Outcomes**

- Analyze the author's craft, and describe how it is used to tell the story.
- Identify traits of the characters in a story and how their thoughts, words, and actions reveal their personalities and contribute to the plot and theme.
- Carry out assigned roles for a group project by following agreed-upon rules.

#### **Reading Strategy: Retell Narrative Fiction**

In this lesson, students will practice summarizing by retelling narrative fiction. To do this, students will focus on the most important events in the story. This requires that they pay close attention to the story and differentiate important events from details. Students will read "Thinking of Buying a Bronco Bracelet?," and use a story map to record important information about the story.

#### **Summary of the Text Card**

This is a fun, fictional story about a boy who hopes to fit in with kids at his new school. He does this by buying a bracelet that is supposed to be the new craze, but the unusual bracelet causes unexpected problems. (Fiction)

#### Exploring nomin and onym Words

#### **Learning Outcome**

• Know and apply grade-level word analysis skills in decoding words.

#### **Lesson Focus**

Students will learn that these roots mean "name." They will discuss words that include these roots, create their own pseudonyms, and play a review game.

#### The Prince and the Sphinx

#### **Learning Outcome**

• Students will deliver oral presentations and read passages fluently, focusing on the use of voice and tone while reading.

#### **Fluency Focus**

Students will listen to the script, be assigned a role, and begin practicing their lines, focusing on tone and expression.

#### **Summary of the Script**

Thutmose and Menes were princes, sons of the great Egyptian pharaoh Amenhotep. One of them would be the next ruler of Egypt. Thutmose was a man of great character and strength—qualities that pleased Amenhotep, but made Menes and his wife, Neferu, quite nervous. They were so afraid of losing the throne to Thutmose that they spent much of their days scheming to bring him down.

#### Materials

- Student Guide d Practice Book pages 4–21
- markers or crayons

drawing paper

Belonging

#### **Essential Question**

How does the need to belong affect behavior?

## Thinking of Buying a Bronco Bracelet?

#### Look Before You Leap 🎬

- Before the lesson, write the following questions on the board or chart paper. Review the questions with students, but do not discuss the answers.
  - Look at the illustration on the front of the card. What does it tell you about the story?
  - Look at the illustration on the back of the card. What does it tell you?
  - The title mentions a bronco bracelet. What do you think that is?
- 2. Have students respond to the questions using the Give One, Get One protocol. Students will stand and move around the room. Have them stop to talk to three or four different people.
- **3.** For each student they stop to talk to, they are to "give" answers to the questions and they are to "get" different answers from the other students.
- **4.** Have students review the key words list from page 4 in the *Student Guided Practice Book*. Read each word and definition aloud. Let students know they will add to the definitions after reading the words in context.
- Explain that the genre of this card is fiction. This genre consists of an imaginary story told in an entertaining way. In this story, the author uses hyperbole, which is the use of exaggeration.

#### Support for Language Learners: Tell

students that the story is about a boy with a bracelet that does strange things. Tell them that the bracelet makes noises like a horse and kicks like a horse. Point to the bracelet in the illustration and demonstrate by making a neigh sound if they do not understand. Ask them to tell what the bracelet would do if it made sounds and movements like a cat, a dog, or a bird.

#### Read and Think (15)

- 1. Have students practice the strategy of retelling narrative fiction. Say, "When we read a fictional story that we enjoy, we often want to tell other people about it. We want to do this in a succinct way rather than telling every single detail. One way to do this is to summarize the text by identifying the five or six most important things that happened."
- 2. Use the following think aloud to model the strategy as you read the introductory paragraph.
  - Read the first paragraph aloud. Then say, "There is important information in this paragraph that would be included in a summary. We learn that a certain bracelet does ridiculous things and that is probably what the story revolves around. So, I could start my summary by saying that the story is about the Bronco Bracelet."
  - Read the second paragraph aloud. Then say, "This paragraph tells where the main character got the bracelet and what the company said it would do, but I don't think we learn anything that would be considered a main point. For that reason, I'm not going to add this to my summary. I'll keep reading to find more significant points."

**Technology:** A digital copy of the text card "Thinking of Buying a Bronco Bracelet?" can be accessed in the digital resources and displayed for the group.

## **Thinking of Buying a Bronco Bracelet?**

Place students into two groups. Work with one group on the Read with a Pencil activity while the other group is completing the Write It activity described below. Rotate after 15 minutes.

## Read with a Pencil 🗰 🗓

- **1.** Guide students as they annotate the text from pages 5–6 in the *Student Guided Practice Book.*
- 2. Use the prompts to help students mark the text and think deeply about how specific words and phrases bring meaning to the text. Start with prompt A, then move to prompt B, and so forth. Prompt D can be used to informally check students' abilities to mark the text and reflect on the content.

**Note:** Creating a symbol key may help students keep track of different types of thinking. Have students write the following annotation marks in the bottom margin of the text.



- **Prompt A**—Underline and number five main events that should be included in a summary of the story.
- **Prompt B**—Circle an example of hyperbole.
- **Prompt C**—Put a box around something the boy did to try to belong.
- **Prompt D**—Star something bad that happened to the main character because of the bracelet.
- **3.** Once students have annotated the text, have them share their notes with the group.

## Write It 🖁 🗓

- 1. Have students turn to *Write It* on page 7 in the *Student Guided Practice Book* to complete a written response to the text.
- 2. Read the prompt, and review the requirements.

Think of a situation where a kid at school might do something so others will like them. Write a script with at least two characters, and use dialogue to tell the story.

Responses should:

- tell a story about trying to fit in
- include at least two characters
- include the use of dialogue
- **3.** Have students complete the writing independently or with your guidance.

**Technology:** If students are ready to work independently, they can access a digital copy of the text card, "Thinking of Buying a Bronco Bracelet?" In the interactive text card, students can listen to an audio recording of the text and use annotation tools to document their thinking.

## **Exploring** *nomin* and *onym* Words

#### **Meet the Root**

This unit's focus is on the word roots *nomin* and *onym*, meaning "name" or "word."

## Introduce the Word Root

- **1.** Write the roots *nomin* and *onym* where all students can see.
- 2. Share with students that the Latin root *nomin* means "name," and the Greek root *onym* means "name" or "word." These roots are found in many familiar English words that have the concepts of "name" and/or "word" embedded in them.

#### **Discuss the Word Root**

#### 00000 (15) 15)

- 1. Have students turn and talk to partners and brainstorm words that contain the roots *nomin* or *onym*.
- 2. Call on student pairs to share their answers. Record student responses on the board or chart paper.
- 3. Tell students, "No Name-Calling Week is an annual event in mid-January that calls for kindness inside and outside of classrooms. This is because name-calling, insults, and hurtful words can leave scars we can't see and often cannot be easily undone. Over time, being called names can result in poor grades, difficulty concentrating, anxiety, and depression. Be a buddy, not a bully! No name calling!"
- **4.** Ask students to share ways they can encourage classmates using positive words.

### Independent Practice &

1. Have students individually complete page 8 from the *Student Guided Practice Book*. Circulate among students and offer assistance as needed.

Day 1

## The Prince and the Sphinx

### Introducing the Script 🎬 🙆

- 1. This script focuses on a myth from ancient Egypt. Before reading the script with students, explain that myths are stories told by ancient cultures to explain natural phenomena. Myths were created so that people could make sense of what was going on around them—things they could see but not necessarily explain.
- 2. Introduce selected vocabulary words to students. Write the words where students can see them. Have students help define them in familiar, student-friendly language. Then, have students work with partners to think of sentences for the words.
- **3.** Read aloud the list of characters at the beginning of the script. Ask students to pay attention to the names and discuss how they might be representing the Egyptian culture.
- **4.** Play the audio of the script for students (available in the digital resources).
- 5. At the end of the script, have students discuss the different people involved in the myth and what natural phenomena it explained.

## Collaborative Activity 🎬 🗓

- 1. Share with students that a Sphinx is a mythical creature with the head of a human, the body of a lion, and, in some cases, the wings of an eagle. It appears in many cultures through time and, in some areas, is said to be all-knowing.
- 2. Provide students with paper and markers or crayons. Have students create their own mythical creatures using the body parts of at least three different animals. Have students name their creations and prepare to explain what they are known for.
- **3.** Provide time for students to share their creatures with the group.



© TCM | Teacher Created Materials

## **Thinking of Buying a Bronco Bracelet?**

### Read and Find 🎬 🗓

- Guide students as they skim the text on pages 5–6 in the Student Guided Practice Book to gather details that will help answer the Essential Question.
- 2. While searching for details, have students look for important events in the story.
- **3.** Monitor students as they work, and provide feedback.

#### Words to Know 🎬 5

- 1. Have students return to the key words list from page 4 in the *Student Guided Practice Book*.
- 2. Have students add words and drawings to the Notes column for one or two words. For example, students might draw a horse kicking beside *buck* or write a sentence using the word *scan*.

**Support for Language Learners:** Guide students to discuss why the Bronco Bracelet might be considered ridiculous. What else might the bracelet have done? What could Mia's bracelet have done?

### Author's Craft (10)

- 1. Have students turn to *Author's Craft* on page 19 in the *Student Guided Practice Book* to learn about hyperbole.
- 2. Read and review the information about hyperbole at the top of the page. Explain that the author chose to use a language tool called *hyperbole*. This involves the use of exaggeration. Say, "Notice that the ad in the story said *everyone* would have the bracelet. We know that realistically, not *everyone* would have that bracelet. The use of *everyone* is hyperbole. The boy also said that he apologized a *billion times*. While he may have apologized a lot, he did not apologize anywhere near a *billion times*."
- **3.** Guide students as they complete the exercises independently, with partners, or as small groups.
- **4.** Encourage students to practice using hyperbole in their writing.

## Essential Question 🚟

- 1. Have students talk to partners about the Essential Question: *How does the need to belong affect behavior*?
- 2. Allow time for students to share their ideas with the whole group.

## **Thinking of Buying a Bronco Bracelet?**

Place students into two groups. Work with one group on the Talk about It activity and the Quick Check while the other group completes the Practice activity. Rotate after 15 minutes.

## Talk about It 🎬 🗓

- **1.** Guide student discussion of the Essential Question: *How does the need to belong affect behavior*?
- 2. Engage students in the Put Your Two Cents In protocol. Give each student two shells to use as talking pieces. Each student will put one shell in the center of the table each time they share an answer.
  - Why do you think the boy was nervous about fitting in?
  - What are other ways that people try to fit in at school?
  - How did the Bronco Bracelet purchase turn out to be a good thing?
- **3.** When everyone has shared once, each student can respond or add on to someone's answer by "paying" one more shell.

**Support for Language Learners:** Provide discussion response frames:

- I think the boy was nervous about fitting in because \_\_\_\_\_.
- Other ways people try to fit in at school are
- The Bronco Bracelet purchase turned out to be a good thing because \_\_\_\_\_.

## Quick Check 🖁 5

- 1. Provide time for students to complete the Quick Check from page 20 in the *Student Guided Practice Book*.
- 2. Review student responses as a group. Acknowledge incorrect answers, and guide students toward text evidence that supports the correct answers.

## Practice &

- 1. Have students complete the graphic organizer on page 21 in the *Student Guided Practice Book.*
- 2. If students finish early, encourage them to revisit their writing pieces from the previous day.

## **Exploring** nomin and onym Words

Review 🚟

**1.** As a group, review the answers to page 8 of the *Student Guided Practice Book*.

## Revisit the Root 🛱 🙆

- **1.** Have students work with partners to play a vocabulary review game.
- 2. Distribute sticky notes to partners, and have them write one word that uses the root *nomin* or *onym* on each note. Remind students that they can use the words they brainstormed on Day 1.
- **3.** Students should choose sticky notes without knowing the words on them and place them on their foreheads. The partners should give clues to help the students guess which words they have.
- **4.** Have students take turns until they have gone through all the words.

## Apply 🖁 🍈

- 1. Tell students that many famous authors use *pseudonyms* or "false names" when they publish their books. Joanne Rowling, author of the famous Harry Potter series, feared that little boys might be teased for reading books written by a woman. This is why she decided to use the pseudonym J. K. Rowling as a pen name, or *nom de plume*. Another English woman writer named Mary Ann Evans wrote as George Eliot. The real name of the great American author Mark Twain was Samuel Clemens!
- 2. Ask students to think of pseudonyms they would choose for themselves, and have them share their pseudonyms with the group.

Day 2

## The Prince and the Sphinx

## Assigning Roles 🚟

- 1. There are six roles in this script. To ensure that each student is given the opportunity to participate, assign multiple students to each role. Then, break students into groups to practice reading the scripts.
- 2. Assign roles to students based on reading proficiency. When students practice fluency, it is important that they read materials at or below their reading levels so they can focus on accuracy, expression, and reading rate. If a student reads text that is too difficult, their attention will be focused on decoding words and comprehending the text rather than reading with fluency. Approximate reading levels for the roles in this script are:
  - Menes: Rising Reader
  - Narrator: Proficient Reader
  - Neferu: Advanced Reader
  - Ako: Rising Reader
  - Amenhotep: Proficient Reader
  - Thutmose: Advanced Reader

## Collaborative Activity 🎬 🗓

- **1.** Have students work in small groups with the other students who are assigned the same character as them.
- 2. Provide time for students to look through the script at the things their characters say and do.
- **3.** Have students draw simple sketches of their characters, including a speech bubble in which the character explains who they are.

## Practicing the Script $\mathfrak{m}$

- **1.** Place students in their performance groups for repeated reading practice. Encourage students to focus on reading with accuracy.
- 2. Students can listen to the audio or interact with the read-along ebook of the script if they need strong models of fluent reading. Both are available in the digital resources.



# Student Guided Practice Book

## **Rising 7th Grade**



## Words to Know

**Directions:** Look at the key words from "Thinking of Buying a Bronco Bracelet?" Add words or drawings in the Notes column to reflect how each word is used in the text. Use the last two rows to record challenging words you or your teacher identify.

Word	<b>Definition/Sentence</b>	Notes
	(relating to a horse) to jump into the air with the back arched	a <i>verb</i> describes the action in a sentence
buck (v.)	The horse <b>bucked</b> when it was startled, and Damien fell off.	
scan (v.)	to cast your eyes over a wide area in order to find someone or something	
	Javier <b>scanned</b> the audience, looking for his dad.	
slink (v.)	to move in a way that does not attract attention	
	After I fell off my chair in class, I wanted to <b>slink</b> away and hide.	

# Thinking of Buying a Bronco Bracel

The Bronco Bracelet 650TS is one of the most ridiculous things ever invented, so you might be wondering why I gave it five out of five stars. Allow me to explain.

I first spotted the Bronco Bracelet online last summer. The company that makes it proclaimed, "Everyone will be sporting this bracelet! Don't miss out! Get yours today!"

I'm a smart 12-year-old, and I don't normally fall for advertising like that. But my family had just moved, and I was about to start at a new middle school. I was nervous about being the new kid and wanted to fit in. So I spent \$49.99 of my lawn-mowing money on the bracelet.

The silver bracelet arrived just in time for my first day of school. Without bothering to read the instructions, I snapped it on and headed off to school.

Once there, I didn't see any other kids with a Bronco Bracelet. I forgot about it until English class, when I raised my hand to answer a question. **ÒNeigh!**"

My bracelet started whinnying like a horse. The tiny speakers on the bracelet are powerful, so everyone heard, and everyone laughed-except the teacher, of course. Fortunately, it stopped after a few seconds. Between classes, I tried to get the bracelet off. But without the instructions, I had no idea how to unlock it.

At lunchtime, I put a turkey sandwich on my tray and **scanned** the cafeteria. I didn't know anyone, but I saw an empty seat at a table with six kids, so I took a deep breath and headed over to them.

Just then, my Bronco Bracelet started **bucking**—yes, actually bucking like a bronco. My lunch tray shot up in the air, and the sandwich landed on a girl's head. Mustard dripped down her hair, and she glared at me as she attempted to wipe it off.




i28736 © Teacher Created Materials, Inc.

© TIME For Kids

After I got a pile of napkins and apologized a billion times, I **slunk** away. I spotted a girl sitting alone. She had her hands under the table, but I could hear a faint neighing sound from her direction. Of course, I recognized the signs. "Bronco Bracelet 650TS?" I asked, showing her my wrist. She nodded and held up hers. The two Bronco Bracelets neighed at each other.

"I'm Mia," the girl said, laughing.

That was a month ago, and guess what? Mia and I are good friends, all thanks to the ridiculous Bronco Bracelet—and that's the *only* reason I gave it five stars! -By *Bill Doyle* 



#### 2A ESSENTIAL QUESTION

How does the need to belong affect behavior?

#### KEY WORDS

**buck** (verb): (relating to a horse) to jump into the air with the back arched

The horse **bucked** when it was startled, and Damien fell off.

scan (verb): to cast your eyes over a wide area in order to
find someone or something

Javier **scanned** the audience, looking for his dad.

**slink** (verb): to move in a way that does not attract attention

After I fell off my chair in class, I wanted to **slink** away and hide.

#### **READ AND THINK**

#### Retell narrative fiction.

Tell a classmate what happened in this story. Think about the beginning, the middle, and the end. Which details are important to include? Which could you skip? How is telling a summary different from reading the entire story?

Hyperbole

Hyperbole is a figure

exaggeration is used for

times." What point is the

author trying to make?

Do you think his use of

hyperbole is effective?

emphasis or effect. For

example, the narrator

in the story says he apologized "a billion

of speech in which

© TIME FOR KIDS

## Write It

Directions: Read the prompt. Then, write a script where a kid at school tries to impress other students.

Your response should:	Think of a situation where a kid
	at school might do something
tell a story about trying to fit in	so others will like them. Write
include at least two characters	a script with at least two characters, and use dialogue to
include the use of dialogue	tell the story.
	the second state is second in the second state

--23 

## **Exploring** *nomin* and *onym* **Words**

#### Word Root

The word root *nomin* and the word root *onym* mean "name."

**Directions:** Write the correct letter on each line to match the words to their definitions. Look up the words to discover their meanings, if necessary.

1.	a false name for someone	Α.	synonyms
2.	someone named to run for a political office	В.	pseudonym
3.	an unnamed donor	C.	nominee
	two words that have the same meaning (or name)		anonymous
Directions: \ if necessary.	Write sentences using these <i>nomin</i> and <i>onym</i> words. I		
acronym			

8



#### Act I

Narrator:	Once, a long time ago in the kingdom of Egypt, there was an aging pharaoh named Amenhotep. He had many children, but Prince Thutmose was the most skilled and his favorite. Prince Menes and his wife Neferu also wanted the thronea lot.
Menes:	Neferu! It has happened again!
Neferu:	What has happened, Prince Menes, my dear husband? Did the assassin's arrow hit its mark?
Menes:	What has happened? What always happens! Thutmose is alive. And this time, we will be lucky if Amenhotep doesn't honor him with a feast day.
Neferu:	Now, now, it can't be that bad. Calm down and tell me everything, dearest.
Menes:	Well, we had the assassin set up on top of the building like we planned. But, just as he was about to fire, a cat knocked a planter off the roof! It shattered near the crowd below. The assassin twitched and the arrow missed.
Neferu:	Oh, now, that isn't so bad. Thutmose just appears to be lucky.
Menes:	Wait, there is more. The stray arrow hit a basket hanging from a passing camel. The creature panicked and started to run wild in the crowd. It was chaos! People were diving in every direction. And one cute little toddler was separated from her mother.
Neferu:	Oh, no. Tell me that Thutmose didn't—

Name:	Date:
Menes:	Oh, yes, he did! My nearly perfect royal brother sprang into action. He leaped onto the camel and got it under control. Then he swooped down and grabbed up the child into his arms.
Neferu:	Let me guess. He presented the girl to her mother with a flourish and then he shouted something like "Madame, the gods have granted me the skill to return your daughter to you!" And then everyone in the crowd cheered and cried?
Menes:	Close enough.
Neferu:	And you, I suppose, were hiding under a table while all this happened? Oh, Menes, sometimes I do not understand how you and your brother can be related. He appears annoyingly perfect, it is true, but the people love him and so does your father. If you want to be pharaoh, we need to do something quickly!
Menes:	But we have already tried three assassins! They are getting expensive. What more can we do to make sure that my father makes the right choice and picks me to follow him?
Neferu:	Perhaps it is time to try something a bit more subtle. Yes, I know it will be hard for you, but it must be done immediately. Oh, no! Here comes your father. Try to look like a pharaoh and follow my lead.
Amenhotep:	Prince Menes. Princess Neferu. What do you know about this latest attempt on Thutmose's life?
Neferu:	Nothing, my most royal father-in-law! But I confess, we have been greatly troubled about Prince Thutmose for another reason entirely.
Menes:	Um, yes, we have been troubled for another reason.
Amenhotep:	If you have concerns about your brother, Menes, you must tell me at once. What is it that troubles you?
Menes:	Eruhwell, I have noticed at meals that he never eats his peas! ErI mean to say, a pharaoh who never ate his peasthat could have grave consequences for the kingdom! He might get sick ander

Name:	Date:
Neferu:	Oh, kind husband, it is noble of you to try to protect your brother, but you must tell your father all of your concerns. Great Amenhotep, Menes fears that our beloved brother Thutmose has been exceptionally irresponsible in his spending and lax in his duties to the gods!
Amenhotep:	These are serious charges. A pharaoh who is not careful with the kingdom's money could bankrupt Egypt. One who does not properly worship the gods could upset them. They might take out their wrath on Egypt and all her people! You must tell me everything. I am glad you have come to me.
Menes:	Yes, my father. I did not want to betray my brother. But I knew how important it was that you hear these things from a trusted source. Let us walk together. Neferu can tell you all the ways that I have been responsible and good, while Thutmose has been careless and bad.
Narrator:	Prince Menes and Princess Neferu left with Amenhotep, spinning a web of lies as they went. They did not know that while they were talking, Prince Thutmose had quietly entered the room. Unnoticed, he stood listening to their plots with his favorite servant, Ako.
	Act 2
Ako:	Why, those wicked, sneaky, adder-bellied scorpions!
Thutmose:	Be careful, my friend, they are still royalty, and speaking against them

Ako: That never seems to stop them from speaking against you! You must go after them, Prince Thutmose. You must fight back and clear your name.

is a crime.

- **Thutmose:** Oh, Ako, my honorable deeds should stand on their own. Menes is passionate about pursuing his goals, but I am sure Amenhotep knows the differences between us.
- Ako: Well, yes, my righteous prince. Everyone knows that you are honorable and truthful. You are noble and faithful. You are hard working and—

Name:	Date:
Thutmose:	—and good at board games! Don't forget, I always beat you at Senet.
Ako:	Yes, and you are modest! But, what good does it do if your foes are willing to use lies against you? Don't you want to be pharaoh? What do you think would happen if Menes took the crown? Egypt needs you, my prince. Won't you fight for the right to help Egypt thrive?
Thutmose:	Of course! But I won't speak against my own brother to do it. I am, as you so generously point out, better than that. I am sure the gods will eventually show my father the true path. I admit, though, I am tired of all these plots and courtly intrigue. I need a rest.
Ako:	I know, my prince. Let us gather a hunting party! We can go on retreat for a couple of weeks. It will do you good to get away and breathe some fresh air.
Narrator:	Just then, Amenhotep, Menes, and Neferu re-entered the room.
Amenhotep:	Prince Thutmose, I have been hearing some very troubling things about your recent conduct. The entire court is traveling tonight. We go to Heliopolis for the great festival of Ra. I do not have time to discuss it with you now, but I will expect your response upon our arrival.
Narrator:	Amenhotep hurried off to prepare for his trip. Menes and Neferu couldn't stop from gloating, just a little.
Menes:	Oh, my! Amenhotep seems upset. I hope that these rumors aren't true.
Ako:	You should know. You made up every one of them!
Neferu:	Dear Brother-in-Law, you know we wish you only the best, but overspending and being disrespectful to the gods? That is the sort of thing that could cost a man a kingdom. Oh, well, I am certain that nothing serious will come of it. See you in Heliopolis!
Ako:	I will see to your things, my prince. With all these vipers around who are disguised as people, I want to check everything very carefully before we go!

### Act 3

- **Narrator:** When they arrived at the festival of Ra, Prince Thutmose found that he was still feeling tense.
- **Thutmose:** Ako! The court will be busy with the celebrations for some time. I don't have the heart to participate. We can't be gone a week, but let us go hunting anyway.
- Ako: Now, that is the spirit, Prince! I know where there are many lions to hunt in the hills near here. We should head down the Nile toward Giza. We can count the crocodiles as we go.

# Poem: The Crocodile

#### by Lewis Carroll

How doth the little crocodile Improve his shining tail, And pour the waters of the Nile On every golden scale?

How cheerfully he seems to grin, How neatly spreads his claws, And welcomes little fishes in With gently smiling jaws!

- **Thutmose:** Ah, Giza, where the great pyramids are! That will suit me fine. I have also heard there is a shrine to the god Harmakhis there. With everyone plotting against me, I think I would like to pray to him. He is the father god to the pharaohs, and I can use all the divine help I can get!
- **Ako:** Whatever puts your mind at ease. Wait here, Sire. I will ready the chariots.
- **Narrator:** Prince Thutmose and Ako rode all morning. At noon, they came to the place where the three great pyramids rise out of the sand.

Name:	Date:
Ako and Thutmose:	Wow!
Narrator:	They stood for a moment in awe. Then Thutmose turned to the Sphinx. The huge statue was built by an old king to honor the god Harmakhis. It looked like an enormous lion with a man's head. But time had buried the stone creature up to its neck in sand.
Ako:	Sire, I know you want to stay and pray. Do you mind if I explore for a while?
Thutmose:	Of course not, Ako. Go find some shade and eat your lunch. Once I am done, I will eat mine here. We can meet back here after we have rested.
Ako:	I think I will see what the view is like from the top of the tallest pyramid.
Narrator:	The prince found himself drawn to the great statue. He was charmed by the wise face. After his meal, he lay down in the cool sand under the shadow of its large head. The sounds of the desert seemed to be a lullaby, and the prince began to nod off.
	Song: Rock-a-Bye Baby

#### **Traditional**

Rock-a-bye, baby, In the treetop. When the wind blows The cradle will rock. When the bough breaks The cradle will fall, And down will come baby, Cradle and all. Rock-a-bye, baby, Your cradle is green. Father's a king And Mother's a queen. Sister's a lady And wears a gold ring. Brother's a drummer And plays for the king. From the high rooftops Down to the sea, No one's as dear As baby to me. Wee little fingers, Eyes wide and bright— Now sound asleep Until morning light.

#### Act 4

- **Narrator:** Just before he fell asleep, he looked thoughtfully up at the statue and drowsily called out:
- **Thutmose:** Oh, Harmakhis! I am your son, and I am nearly perfect. I am not bragging. It is a fact. Logically, if you are going to answer anyone's prayer, it should be mine. Please, help me to become pharaoh!
- **Narrator:** Prince Thutmose fell into a trance-like sleep at once. As he slept, the giant statue began to struggle. It seemed to be trying to free itself from the deep sand.
- **Thutmose:** What is happening?
- Narrator: Suddenly, the Sphinx began to speak. "Hear me, Thutmose, my son! I am Harmakhis, your father. I am father of all those with royal blood! You may be nearly perfect, but it is up to you whether you become king of all Egypt and rule as pharaoh!"
- **Thutmose:** I will do whatever you ask!
- Narrator: The god's voice continued to boom. "Thutmose, I would like to give you what you want. But we must help each other. You want me to protect you. So, you must also protect me! Look at how the sand has covered me. It holds me down and keeps me from moving freely."
- **Thutmose:** I can see that must be uncomfortable. I do not even like the feeling of sand between my toes!
- **Narrator:** Once again, the Sphinx spoke. "You can be pharaoh. But you must promise to uncover the rest of me. Then, you must build me a shrine to let everyone know about our agreement."
- **Thutmose:** Harmakhis, my father, part of being nearly perfect is recognizing a good deal when I hear it! I swear an oath to you and to all the gods of Egypt: If I become pharaoh, I shall come back here with an army of men and uncover this statue and build a shrine at its base. I shall be your protector for all the years of my reign.

Name:	Date:
Narrator:	The statue seemed to nod. Then the vision faded. The prince found himself wide awake at the base of the Sphinx. When Ako arrived, Thutmose was already on his chariot and set to go.
Thutmose:	Ako, there you are! Come on, there is no time to lose. We must return immediately to court.
Ako:	But, Sire, what has happened? This morning, you wanted to be gone for days. Now you wish to return after only a few hours? Have you decided to fight the rumors then? Aren't you still worried about the pharaoh's anger?
Thutmose:	Don't worry about Amenhotep. Harmakhis told me he will protect me from the pharaoh's displeasure.
Ako:	Hetold you? I know you have great faith. But is this truly the best plan? Prince Menes has the whole court thinking that you toss money in the sand and spit on the gods! How can you show your face now?
Thutmose:	Let the court think what they like. The gods know better, and so will Amenhotep.
Ako:	But, Sire, if you won't speak out, how can you hope to win?
Narrator:	Prince Thutmose and Ako raced their chariots back to Heliopolis. Along the way, Thutmose told his friend about his experience speaking with the god.
Ako:	I believe you, my prince. But I am worried. If you tell the story, there may be people who think you are unstable.
Thutmose:	Unstable? For talking with the god Harmakhis while experiencing a trance-like sleep after riding all day in the heat of the desert? I don't see whywell, hmm. Actually, I see your point. Let's just play it by ear.

Name: \_\_\_\_\_

### Act 5

Narrator:	When they arrived, they were surprised to find that a few things had changed in the hours that they had been gone.
Neferu:	But great and wise Amenhotep, we meant no harm! Our only desire was for your glory and the good of Egypt!
Menes:	Yeah, we only wanted what's good and glory-iferous for you and Egypt!
Amenhotep:	Oh, be silent! I should have known something was wrong when you said that ridiculous thing about your brother not eating peas. Thutmose always eats his peas! Peas are his favorite food! How could I have been so easily tricked?
Menes:	Did I say peas? I meant lettuce. He never eats his lettuce.
Neferu:	Menes, your father said to be silent!
Amenhotep:	Yes, I did. And I meant you, too, Neferu. Did you two think that I would not check? Did you imagine that a great kingdom like Egypt did not keep records?
Menes and Neferu:	Uh-oh!
Amenhotep:	We have records for everything! I have questioned the scribe you hired as your bookkeeper. I can tell you how many jars of kohl you bought for your eyes. I know how many servants you keep. I know that no one has taken you to court lately. I also know exactly how much money Thutmose's household spent. And I know how much you did! For that matter, I know how many baskets of peas you each bought.
Thutmose:	My father, great Pharaoh Amenhotep, I have returned and I have much to tell you.
Amenhotep:	My son! I am glad to see you. I have much to tell you, as well. But first, I have a few more things to tell your brother and his wife.

Name:	Date:
Neferu:	Great Amenhotep, we beg your mercy. We were only doing what we believed was right for Egypt. We knew what a terrific ruler Menes would be, and we did not think Thutmose was stable enough to be pharaoh.
Ako:	Prince Thutmose, perhaps this is not the best time to share your adventures with the king.
Thutmose:	Ako, my friend, your advice is welcome and true. Let us withdraw until this discussion is resolved.
Amenhotep:	No need, no need. This discussion is resolved. Menes and Neferu, you are banished from the palace at Memphis. You may live anywhere else you like. But if I ever hear of you two plotting against my heir again, you will pay with your lives!
Menes:	Your heir? Then you have chosen Thutmose as your successor?
Amenhotep:	I have. He has my favor, and I believe he also has the favor of the gods. Egypt will do well with him as its king.
Thutmose:	Thank you, great Amenhotep! I will do my best to be the most perfect pharaoh that Egypt has ever known.
Menes:	Oh, Brother! Enough with the perfection stuff, already. You won!
Amenhotep:	Menes, I am running out of patience with you!
Neferu:	Yes, we're going. We're going.
Amenhotep:	Remember to write! I will miss you. But, you would make a terrible pharaoh.
Narrator:	It was not long before Prince Thutmose became Thutmose the Fourth, Pharaoh of Egypt. And, as you might expect, he was perfectly true to his word. He ruled long and he ruled well. And for as long as he sat on the throne, the giant Sphinx and its new shrine were kept clear of sand!

Reader's Theater

Date:

# Author's Craft

### Hyperbole

The author chose to use a language tool called **hyperbole**. This is use of exaggeration. For example, the ad in the story said everyone would be wearing the Bronco Bracelet. That is an exaggeration. A lot of people might wear the bracelet, but not everyone.

## Try It!

Directions: Rewrite each sentence using hyperbole.

1. We go to the store often.\_\_\_\_\_

2. I've known her for eight years.

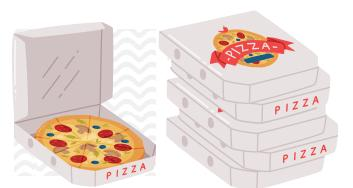
3. That movie was funny.\_\_\_\_\_

4. I pinched my finger in the door.\_\_\_\_\_

5. I ate three slices of pizza last night.

6. I finished my homework quickly.

7. She took a long nap. \_\_\_\_\_



Day 2

e	
	е

Date:	

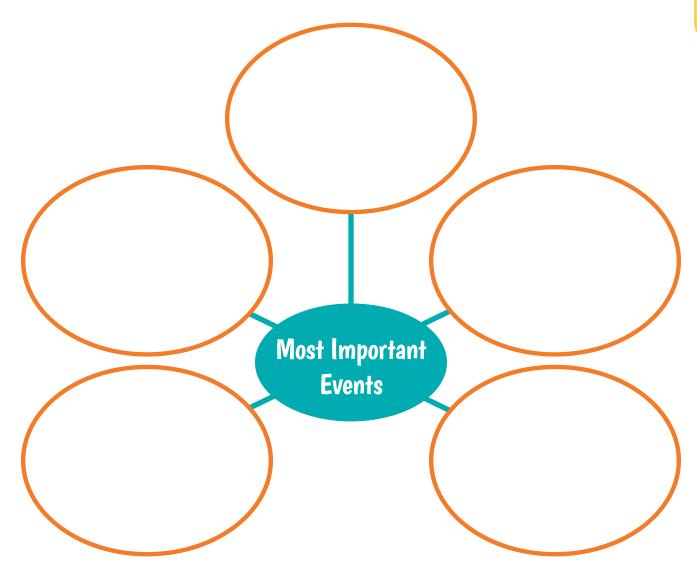
# **Quick Check**

72	Directions: Choose the best answer for each question. You may use the text to help you.
Day	1. What should I do to summarize the story?
	A Identify the most important events.
Γ	B Look for the details that support the main idea.
	© Carefully describe the main character.
	Identify the problem and solution.
	<ol><li>Which best retells the story?</li></ol>
	<ul> <li>A The Bronco Bracelet 650TS is one of the most ridiculous inventions ever, but the boy bought it anyway.</li> </ul>
	B The main character is a smart 12-year-old. He doesn't normally fall for bad advertising.
	<ul> <li>The bracelet did two embarrassing things. The boy was upset.</li> </ul>
	A boy bought a bracelet to try to fit in. He spent the day embarrassed, but ended up making a friend.
	<b>3.</b> What is the best number of events to include in a summary of this story?
	(A) five (C) eight
	B twoD ten
	<b>4.</b> Which best summarizes why he bought the Bronco Bracelet?
	(A) "Mia and I are good friends, all thanks to the ridiculous Bronco Bracelet."
	I was nervous about being the new kid and wanted to fit in."
	"I didn't see any other kids with a Bronco Bracelet."
	"My bracelet started whinnying like a horse."
	5. How can the need to belong make us do things we would not normally do? Make sure you use details from the text in your writing.

Date:\_\_\_\_\_

## **Read and Find**

**Directions:** Skim the text on pages 5–6. Look for the five most important events to create a summary of the story. Write one important event in each circle.



Think about the Essential Question: *How does the need to belong affect behavior*? What have you ever done to try to fit in?